Data Testing at LANL

A. C. (Skip) Kahler
Theoretical Division
Los Alamos National Laboratory

presented at the

Fall 2012 CSEWG Meeting

held at

Brookhaven National Laboratory November 7 - 9, 2012



Abstract

We review recent data testing efforts at LANL with the ENDF/B-VII.1 neutron cross section file and note areas of weakness that should be investigated in coming years as work proceeds for the next generation ENDF/B release.





Released last December ...

- Documented in the December, 2011 issue of Nuclear Data Sheets
- Neutron library continues to grow ...
 - 424 evaluated files (up from 393 in ENDF/B-VII.0);
 - All evaluations except carbon are now isotopic.
 - Much new covariance data;
 - 190 of 424 files contain covariance data.
 - Many minor actinides were upgraded to JENDL-4.0;
 - If not J40, delayed neutron data were reverted to ENDF/B-VI.8;
 - "Big-3" PFNS energy grid improved above 10 MeV.
- Decay library was re-evaluated by BNL;
- ²³⁹Pu fast and 14 MeV fission yields were re-evaluated;
- See Chadwick et al 2011 NDS paper for more ...





Available online at www.sciencedirect.com

SciVerse ScienceDirect

Nuclear Data Sheets

Nuclear Data Sheets 112 (2011) 2887-2996

www.elsevier.com/locate/nds

ENDF/B-VII.1 Nuclear Data for Science and Technology: Cross Sections, Covariances, Fission Product Yields and Decay Data

M.B. Chadwick, 1,* M. Herman, P. Obložinský, M.E. Dunn, Y. Danon, A.C. Kahler, D.L. Smith, 5 B. Pritychenko, G. Arbanas, R. Arcilla, R. Brewer, D.A. Brown, R. Capote, A.D. Carlson, B. Pritychenko, G. Arbanas, R. Arcilla, R. Brewer, D.A. Brown, R. Capote, A.D. Carlson, B. Pritychenko, D. Carlson, R. Capote, A.D. Carlson, R. Capote, R. Capote, A.D. Carlson, R. Capote, R. Capo Y.S. Cho, ¹³ H. Derrien, ³ K. Guber, ³ G.M. Hale, ¹ S. Hoblit, ² S. Holloway, ¹ T.D. Johnson, ² T. Kawano, ¹ B.C. Kiedrowski, H. Kim, S. Kunieda, 1,15 N.M. Larson, L. Leal, J.P. Lestone, R.C. Little, 1 E.A. McCutchan, R.E. MacFarlane, M. MacInnes, C.M. Mattoon, R.D. McKnight, 5 S.F. Mughabghab,² G.P.A. Nobre,² G. Palmiotti,¹⁴ A. Palumbo,² M.T. Pigni,³ V.G. Pronyaev,⁹ R.O. Sayer, A.A. Sonzogni, N.C. Summers, P. Talou, I.J. Thompson, A. Trkov, 10 R.L. Vogt, ⁶ S.C. van der Marck, ¹¹ A. Wallner, ¹² M.C. White, ¹ D. Wiarda, ³ P.G. Young Los Alamos National Laboratory, Los Alamos, NM 87545, USA ² Brookhaven National Laboratory, Upton, NY 11973-5000, USA Oak Ridge National Laboratory, Oak Ridge, TN 37831-6171, USA
 Rensselaer Polytechnic Institute, Troy, NY 12180, USA Argonne National Laboratory, Argonne, IL 60439-4842 USA
 Laurence Livermore National Laboratory, Livermore, CA 94551-0808, USA International Atomic Energy Agency, Vienna-A-1400, PO Box 100, Austria ⁸ National Institute of Standards and Technology, Gaithersburg, MD 20899-8463, USA ⁹ Institute of Physics and Power Engineering, Obninsk, Russian Federation Jozef Stefan Institute, Jamova 39, 1000 Ljubljana, Slovenia Nuclear Research and Consultancy Group, P.O. Box 25, NL-1755, ZG Petten, The Netherlands ¹² Faculty of Physics, University of Vienna, Waehringer Strasse 17, A-1090 Vienna, Austria Korea Atomic Energy Research Institute, Daejeon, Korea ¹⁴ Idaho National Laboratory, Idaho Falls, ID 83415, USA and Japan Atomic Energy Agency, Tokai-mura Naka-gun, Ibaraki 319-1195, Japan (Received 12 July 2011; revised received 22 September 2011; accepted 17 October 2011)

The ENDF/B-VII.1 library is our latest recommended evaluated nuclear data file for use in nuclear science and technology applications, and incorporates advances made in the five years since the release of ENDF/B-VII.0. These advances focus on neutron cross sections, covariances, fission product yields and decay data, and represent work by the US Cross Section Evaluation Working Group (CSEWG) in nuclear data evaluation that utilizes developments in nuclear theory, modeling, simulation, and experiment.

The principal advances in the new library are: (1) An increase in the breadth of neutron reaction cross section coverage, extending from 393 nuclides to 423 nuclides; (2) Covariance uncertainty data for 190 of the most important nuclides, as documented in companion papers in this edition; (3) R-matrix analyses of neutron reactions on light nuclei, including isotopes of He, Li, and Be; (4) Resonance parameter analyses at lower energies and statistical high energy reactions for isotopes of Cl, K, Ti, V, Mn, Cr, Ni, Zr and W; (5) Modifications to thermal neutron reactions on fission products (isotopes of Mo, Tc, Rh, Ag, Cs, Nd, Sm, Eu) and neutron absorber materials (Cd, Gd); (6) Improved minor actinide evaluations for isotopes of U, Np, Pu, and Am (we are not making changes to the major actinides 235,238 U and 239 Pu at this point, except for delayed neutron data and covariances, and instead we intend to update them after a further period of research in experiment and theory), and our adoption of JENDL-4.0 evaluations for isotopes of Cm, Bk, Cf, Es, Fm, and some other minor actinides; (7) Fission energy release evaluations; (8) Fission product yield advances for fission-spectrum neutrons and 14 MeV neutrons incident on ²³⁹Pu; and (9) A new decay data sublibrary.

Integral validation testing of the ENDF/B-VII.1 library is provided for a variety of quantities: For nuclear criticality, the VII.1 library maintains the generally-good performance seen for VII.0 for a wide range of MCNP simulations of criticality benchmarks, with improved performance coming from new structural material evaluations, especially for Ti, Mn, Cr, Zr and W. For Be we see some improvements although the fast assembly data appear to be mutually inconsistent. Actinide cross section updates are also assessed through comparisons of fission and capture reaction rate measurements in critical assemblies and fast reactors, and improvements are evident. Maxwellian-averaged capture cross sections at 30 keV are also provided for astrophysics applications

We describe the cross section evaluations that have been updated for ENDF/B-VII.1 and the measured data and calculations that motivated the changes, and therefore this paper augments the ENDF/B-VII.0 publication [1].

*) Electronic address: mbchadwick@lanl.gov

112, 2888 (2011).

Nuclear Data Sheets,







Available online at www.sciencedirect.com

SciVerse ScienceDirect

Nuclear Data Sheets 112 (2011) 2997-3036

Nuclear Data Sheets

www.elsevier.com/locate/nds

Nuclear Data Sheets, **112**, 2997 (2011).

ENDF/B-VII.1 Neutron Cross Section Data Testing with Critical Assembly Benchmarks and Reactor Experiments

A. C. Kahler.¹, R. E. MacFarlane.¹ R. D. Mosteller.¹ B. C. Kiedrowski.¹ S. C. Frankle.¹ M. B. Chadwick, 1 R. D. McKnight, 2 R. M. Lell, 2 G. Palmiotti, 3 H. Hiruta, 3 M. Herman, 4 R. Arcilla, S. F. Mughabghab, J. C. Sublet, A. Trkov, T. H. Trumbull, and M. Dunn

¹Los Alamos National Laboratory, Los Alamos, NM 87545, USA ²Argonne National Laboratory, Argonne, IL 60349, USA ⁸Idaho National Laboratory, Idaho Falls, ID 83415, USA ⁴Brookhaven National Laboratory, Upton, NY 11973, USA ⁵Culham Center for Fusion Energy, Abingdon, OX14 3DB, UK ⁶ Jozef Stefan Institute, Jamova 39, 1000 Ljubljana, Slovenia ⁷Knolls Atomic Power Laboratory, Schenectady, NY 12309, USA ⁸Oak Ridge National Laboratory, Oak Ridge, TN 37831, USA (Received 9 August 2011; revised received 21 September 2011; accepted 17 October 2011)

The ENDF/B-VII.1 library is the latest revision to the United States' Evaluated Nuclear Data File (ENDF). The ENDF library is currently in its seventh generation, with ENDF/B-VII.0 being released in 2006. This revision expands upon that library, including the addition of new evaluated files (was 393 neutron files previously, now 423 including replacement of elemental vanadium and zinc evaluations with isotopic evaluations) and extension or updating of many existing neutron data files. Complete details are provided in the companion paper [1]. This paper focuses on how accurately application libraries may be expected to perform in criticality calculations with these data. Continuous energy cross section libraries, suitable for use with the MCNP Monte Carlo transport code, have been generated and applied to a suite of nearly one thousand critical benchmark assemblies defined in the International Criticality Safety Benchmark Evaluation Project's International Handbook of Evaluated Criticality Safety Benchmark Experiments. This suite covers uranium and plutonium fuel systems in a variety of forms such as metallic, oxide or solution, and under a variety of spectral conditions, including unmoderated (i.e., bare), metal reflected and water or other light element reflected. Assembly eigenvalues that were accurately predicted with ENDF/B-VII.0 cross sections such as unmoderated and uranium reflected ²³⁵U and ²³⁹Pu assemblies, HEU solution systems and LEU oxide lattice systems that mimic commercial PWR configurations continue to be accurately calculated with ENDF/B-VII.1 cross sections, and deficiencies in predicted eigenvalues for assemblies containing selected materials, including titanium, manganese, cadmium and tungsten are greatly reduced. Improvements are also confirmed for selected actinide reaction rates such as ²³⁸U, ^{238,242}Pu and ^{241,243}Am capture in fast systems. Other deficiencies, such as the overprediction of Pu solution system critical eigenvalues and a decreasing trend in calculated eigenvalue for ²³³U fueled systems as a function of Above-Thermal Fission Fraction remain. The comprehensive nature of this critical benchmark suite and the generally accurate calculated eigenvalues obtained with ENDF/B-VII.1 neutron cross sections support the conclusion that this is the most accurate general purpose ENDF/B cross section library yet released to the technical community.



UNCLASSIFIED



Quantification of Uncertainties for Evaluated Neutron-Induced Reactions on Actinides in the Fast Energy Range

P. Talou*, P.G. Young, and T. Kawano T-2, Nuclear Physics Group, Theoretical Division, Los Alamos National Laboratory, Los Alamos, NM 87545, USA

M. Rising

Department of Nuclear Engineering, University of New Mexico, Albuquerque, NM

M.B. Chadwick

X-CP, Los Alamos National Laboratory, Los Alamos, NM 87545, USA (Received 12 July 2011; revised received 4 October 2011; accepted 7 October 2011)

Covariance matrix evaluations in the fast energy range were performed for a large number of actinides, either using low-fidelity techniques or more sophisticated methods that rely on both experimental data as well as model calculations. The latter covariance evaluations included in the ENDF/B-VII.1 library are discussed for each actinide separately. Nuclear Data Sheets, <u>112</u>, 3054 (2011); Nuclear Data Sheets, <u>112</u>, 3120 (2011); Nuclear Data Sheets, <u>112</u>, 3135 (2011).

Energy Dependence of Plutonium Fission-Product Yields

J.P. Lestone 1

¹Los Alamos National Laboratory, Los Alamos, NM 87545, USA (Received 1 August 2011; revised received 21 September 2011; accepted 8 October 2011)

A method is developed for interpolating between and/or extrapolating from two pre-neutron-emission first-chance mass-ssymmetric fission-product yield curves. Measured 240 Pu spontaneous fission and thermal-neutron-induced fission of 239 Pu fission-product yields (FPY) are extrapolated to give predictions for the energy dependence of the n + 239 Pu FPY for incident neutron energies from 0 to 16 MeV. After the inclusion of corrections associated with mass-symmetric fission, promptneutron emission, and multi-chance fission, model calculated FPY are compared to data and the ENDF/B-VII.1 evaluation. The ability of the model to reproduce the energy dependence of the ENDF/B-VII.1 evaluation suggests that plutonium fission mass distributions are not locked in near the fission barrier region, but are instead determined by the temperature and nuclear potential-energy surface at larger deformation.



M. Mac Innes*, M.B. Chadwick, and T. Kawano¹
¹Los Alamos National Laboratory, Los Alamos, NM 87545, USA
(Received 24 June 2011, revised received 22 September 2011; accepted 14 October 2011)

We report cumulative fission product yields (FPY) measured at Los Alamos for 14 MeV neutrons on ²¹⁵U, ²³⁸U and ²³⁹Pu. The results are from historical measurements made in the 1950s-1970s, not previously available in the peer reviewed literature, although an early version of the data was reported in the Ford and Norris review. The results are compared with other measurements and with the ENDF/B-VI England and Rider evaluation. Compared to the Laurec (CEA) data and to ENDF/B-VI evaluation, good agreement is seen for ²³⁵U and ²³⁸U, but our FPYs are generally higher for ²³⁹Pu. The reason for the higher plutonium FPYs compared to earlier Los Alamos assessments reported by Ford and Norris is that we update the measured values to use modern nuclear data, and in particular the 14 MeV ²³⁹Pu fission cross section is now known to be 15-20% lower than the value assumed in the 1950s, and therefore our assessed number of fissions in the plutonium sample is correspondingly lower. Our results are in excellent agreement with absolute FPY measurements by Nethaway (1971), although Nethaway later renormalized his data down by 9% having hypothesized that he had a normalization error. The new ENDF/B-VII.1 14 MeV FPY evaluation is in good agreement with our data.



UNCLASSIFIED

Slide 6

EST.1943

- LANL Data Testing has focused on ICSBEP Benchmarks and Actinide Reaction Rate Testing
 - Calculated k_{eff} is accurate for a wide range of ICSBEP Benchmarks
 - The previous (ENDF/B-VI.8 and ENDF/B-VII.0), accurate results have been retained;
 - Many FAST (HEU, Pu) systems
 - ▶ HST's
 - LEU's
 - Some deficiencies have been reduced or eliminated;
 - Previously ignored issues have not gone away!





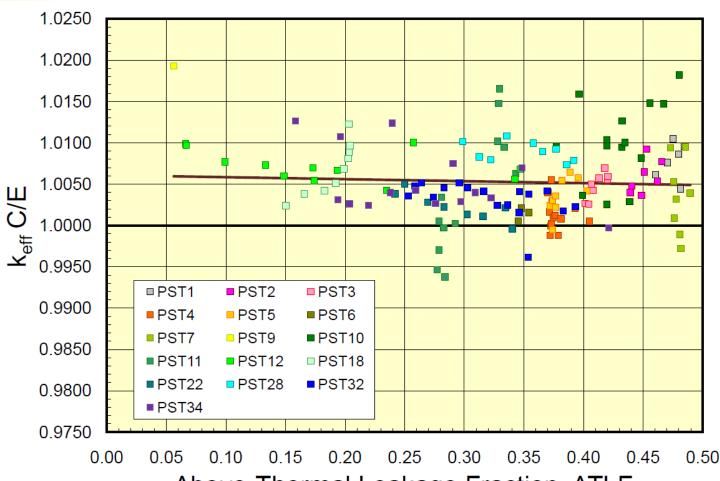
ENDF/B-VII.1 – Areas to Improve

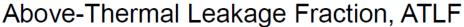
- > Pu-SOL-THERM;
- Pu-MET-FAST versus Energy;
- HEU-MET-FAST or LEU-COMP-THERM with Pb reflector;
- > HEU-MET-FAST with V reflector;
- HEU-MET-FAST with Ni reflector;
- Fast Be reflected systems;
- > ²³³U Intermediate and Thermal systems;
- See 2011 ENDF/B-VII.1 NDS papers for more ...



Slide 9

ENDF/B-VII.1 – Pu-SOL-THERM (I)





UNCLASSIFIED

ENDF/B-VII.1 – Pu-SOL-THERM (II)

- > Pu-SOL-THERM k_{calc} can be correlated against a number of parameters, including
 - Above-Thermal Leakage Fraction (ATLF);
 - ²³⁹Pu atom-percent in Pu;
 - Above-Thermal Fission Fraction (ATFF);
 - H/Pu Number Density;
 - ... more ... see Validation Paper.
 - Can pick a small sub-set of the 150+ Pu-SOL-THERM benchmarks for cross section data testing.
 - Luiz Leal (ORNL) is leading a WPEC Sub-Group tasked with resolving this issue.



ENDF/B-VII.1 — Pu-SOL-THERM (III)

- A set of seven Pu-SOL-THERM benchmarks have been extracted from the larger set.
 - PST1.4 & PST12.13 span the ATLF space;
 - PST12.10 & PST34.15 span the ATFF space;
 - PST4.1 & PST18.6 span the ²³⁹Pu atom percent space;
 - PST12.10 & PST34.4 span the g Pu per liter space.
- All benchmark experiments are performed in simple geometry
 - PST1.4 & PST4.1 are a water-reflected spheres;
 - PST18.6, PST34.4 & PST34.15 are water-reflected cylinders;
 - PST12.10 & PST12.13 are a water-reflected slabs;



ENDF/B-VII.1 – Pu-SOL-THERM (IV)

Calculated Eigenvalues^(a) for a Selection of PST Assemblies Using Various ²³⁹Pu Cross Sections

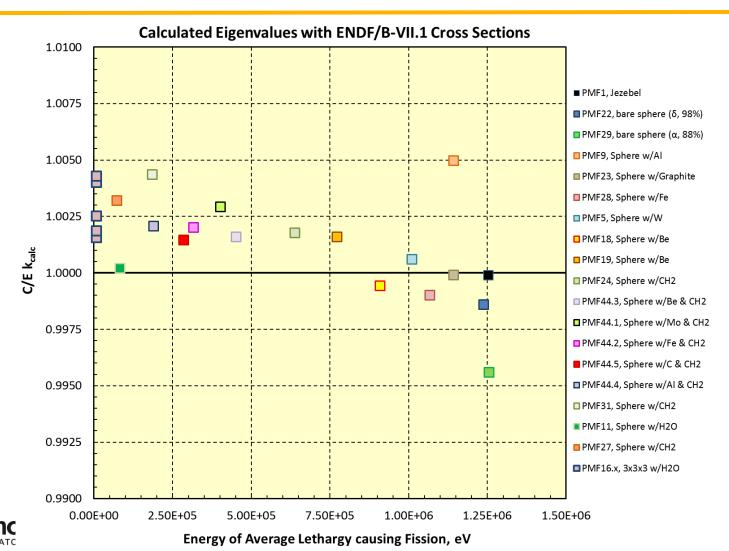
Assembly	ENDF/B-VII.1	JEFF-3.1.2 ^(b)	JENDL-4.0 ^(b)	Leal7a ^(c) + e71	Leal7a (RR, nu, pfns only) + e71
PST1.4	1.00448	1.00127	1.00588	1.00199	1.00202
PST4.1	1.00383	0.99907	1.00482	1.00044	1.00044
PST9	1.01939	1.01367	1.02510	1.01543	1.01546
PST12.10	1.00412	0.99973	1.00498	1.00083	1.00080
PST12.13	1.00955	1.00468	1.01069	1.00611	1.00620
PST18.6	1.00472	1.00153	1.00557	1.00202	1.00208
PST34.4	1.00258	0.99999	1.00417	0.99922	0.99937
PST34.15	0.99742	0.99563	0.99844	0.99679	0.99707
Average	1.00576	1.00195	1.00746	1.00285	1.00293

- a) MCNP calculations are for 250M histories; stochastic uncertainty is ~5 pcm.
- b) JEFF-3.1.2 and JENDL-4.0 ²³⁹Pu only; remaining nuclides are ENDF/B-VII.1
- c) "LEAL7a" evaluation provides revised resolved resonance parameters coupled to a joint ORNL/CEA evaluated ²³⁹Pu file; the "LEAL7a (RR,nu,pfns)" file couples just these data to the existing ENDF/B-VII.1 ²³⁹Pu file.



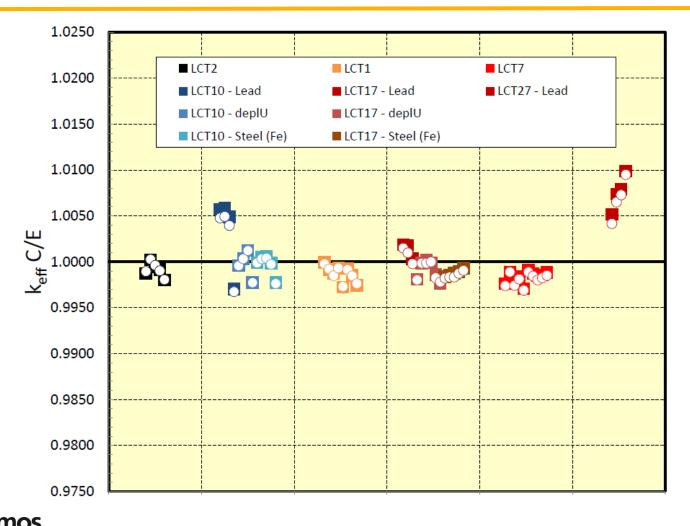


ENDF/B-VII.1 — Pu-MET-FAST



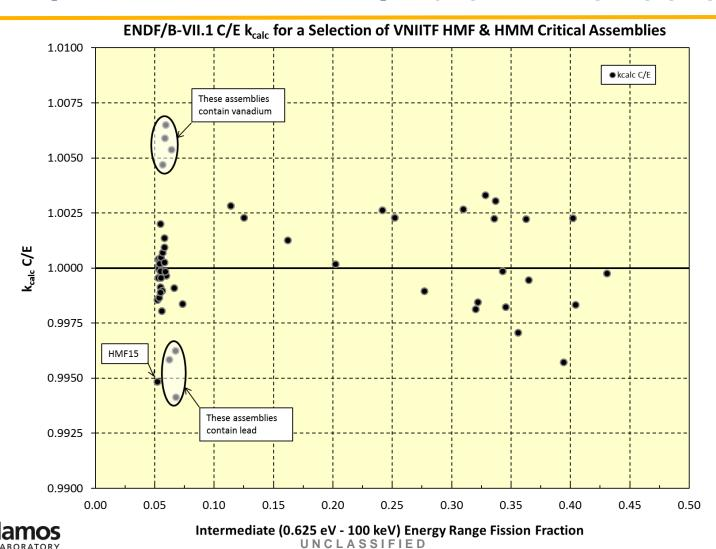


ENDF/B-VII.1 – LCT w/Pb Reflectors





ENDF/B-VII.1 – HMF w/Pb or V Reflectors





ENDF/B-VII.1 – Ni and Be Reflectors

HMF3.12 – Ni reflected HEU "sphere"

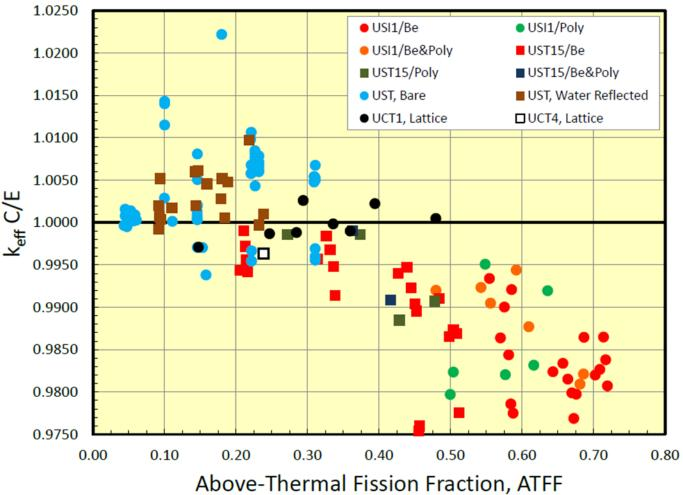
- \triangleright Historical k_{calc} is ~1.009;
- Latest (Kawano) isoNi evaluated file with revised high energy scattering distributions yields k_{calc} of ~0.998.

Be Reflected Systems

- Inconsistent k_{calc} values for a wide range of HMF and PMF reflected systems;
 - ENDF/B-VI.8 is best for some; ENDF/B-VII.0 is best for others
 - \triangleright Difference in k_{calc} is several hundred pcm.
- Expect new scattering angular distributions in the next Be file;
- New experiments are scheduled for NCERC ...



ENDF/B-VII.1 – ²³³U Systems





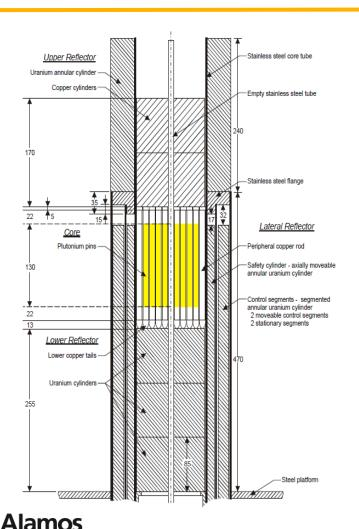
UNCLASSIFIED

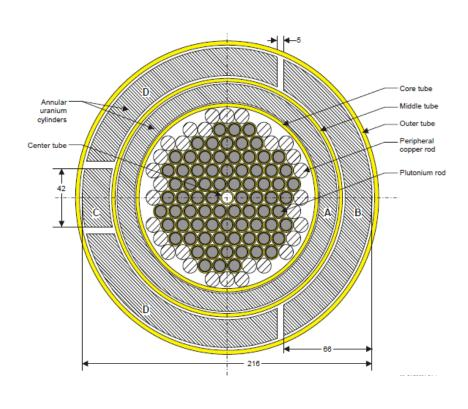
- LANL Data Testing has focused on ICSBEP Benchmarks and Actinide Reaction Rate Testing (con't)
 - The FUND-IPPE-FR-MULT-RRR-001 benchmark provides much reaction rate data
 - Need to compare selected ENDF/B-VII.1 cross sections with new IRDFF evaluations.
 - In-house reaction rate data from historical LANL assemblies (Godiva, Flattop-28, Jezebel, Flattop-Pu) are being reviewed and small revisions to previous experimental values are likely.





ICSBEP - FUND-IPPE-FR-MULT-RRR-001





Dimensions are in mm.

UNCLASSIFIED



ICSBEP - FUND-IPPE-FR-MULT-RRR-001

Selected actinide reaction rate ratio C/E results for ENDF/B-VII.1 ...

232 Th(n,f) / 235 U(n,f)
$^{233}U(n,f) / ^{235}U(n,f)$
$^{234}U(n,f) / ^{235}U(n,f)$
²³⁶ U(n,f) / ²³⁵ U(n,f)
²³⁸ U(n,f) / ²³⁵ U(n,f)
²³⁷ Np(n,f) / ²³⁵ U(n,f)
²³⁹ Pu(n,f) / ²³⁵ U(n,f)
²⁴⁰ Pu(n,f) / ²³⁵ U(n,f)
²⁴¹ Pu(n,f) / ²³⁵ U(n,f)
²⁴² Pu(n,f) / ²³⁵ U(n,f)
²⁴¹ Am(n,f) / ²³⁵ U(n,f)
²³² Th(n,g) / ²³⁵ U(n,f)
²³⁶ U(n,g) / ²³⁵ U(n,f)
²³⁸ U(n,g) / ²³⁵ U(n,f)
²³⁷ Np(n,g) / ²³⁵ U(n,f)
²³² Th(n,2n) / ²³⁵ U(n,f)
²³⁸ U(n,2n) / ²³⁵ U(n,f)

Calculated Ratio	Stdev (calculated ratio)	Measured Ratio	Stdev (measured ratio)	C/E	Stdev (C / E)
0.0398	0.0000	0.0430	0.0013	0.927	0.028
1.5545	0.0002	1.54	0.03	1.009	0.020
0.7293	0.0002	0.790	0.024	0.923	0.028
0.3216	0.0001	0.333	0.010	0.966	0.029
0.1622	0.0001	0.165	0.005	0.983	0.030
0.8134	0.0002	0.771	0.023	1.055	0.031
1.3603	0.0002	1.33	0.04	1.023	0.031
0.8110	0.0002	0.877	0.026	0.925	0.027
1.3219	0.0002	1.29	0.04	1.025	0.032
0.6859	0.0002	0.658	0.020	1.042	0.032
0.7782	0.0003	0.825	0.025	0.943	0.029
0.1029	0.0000	0.109	0.004	0.944	0.035
0.1201	0.0000	0.123	0.006	0.977	0.048
0.0777	0.0000	0.077	0.003	1.010	0.039
0.3006	0.0001	0.240	0.012	1.253	0.063
0.01070	0.00003	0.00924	0.00050	1.158	0.063
0.00948	0.00002	0.00916	0.00050	1.035	0.057



UNCLASSIFIED

ICSBEP - FUND-IPPE-FR-MULT-RRR-001

Selected reaction rate ratio C/E results for ENDF/B-VII.1 ...

Can the new IRDFF files do better???



	Calculated Ratio	Stdev (calculated ratio)	Measured Ratio	Stdev (measured ratio)	C/E	Stdev (C / E)
⁵⁰ Cr(n,g) / ²³⁵ U(n,f)	0.005200	0.000015	0.0057	0.0005	0.912	0.080
⁵⁵ Mn(n,g) / ²³⁵ U(n,f)	0.003906	0.000005	0.00297	0.00015	1.315	0.066
⁵⁸ Fe(n,g) / ²³⁵ U(n,f)	0.003004	0.000008	0.00228	0.00009	1.317	0.052
⁵⁹ Co(n,g) / ²³⁵ U(n,f)	0.005860	0.000005	0.0064	0.0003	0.916	0.043
⁶⁴ Ni(n,g) / ²³⁵ U(n,f)	0.003525	0.000013	0.00185	0.00008	1.906	0.083
⁶³ Cu(n,g) / ²³⁵ U(n,f)	0.012032	0.000006	0.0114	0.0005	1.055	0.046
⁶⁵ Cu(n,g) / ²³⁵ U(n,f)	0.007472	0.000003	0.0076	0.0006	0.983	0.078
⁹⁴ Zr(n,g) / ²³⁵ U(n,f)	0.009761	0.000010	0.0064	0.0004	1.525	0.095
⁹⁶ Zr(n,g) / ²³⁵ U(n,f)	0.006169	0.000004	0.00306	0.00015	2.016	0.099
⁹⁸ Mo(n,g) / ²³⁵ U(n,f)	0.027135	0.000023	0.0193	0.0008	1.406	0.058
¹⁹⁷ Au(n,g) / ²³⁵ U(n,f)	0.100919	0.000029	0.105	0.005	0.961	0.046
²⁴ Mg(n,p) / ²³⁵ U(n,f)	0.001006	0.000002	0.00090	0.00004	1.118	0.050
²⁷ Al(n,p) / ²³⁵ U(n,f)	0.002149	0.000002	0.00221	0.00015	0.972	0.066
⁴⁶ Ti(n,p) / ²³⁵ U(n,f)	0.005814	0.000006	0.0066	0.0003	0.881	0.040
⁴⁷ Ti(n,p) / ²³⁵ U(n,f)	0.010160	8000008	0.0097	0.0005	1.047	0.054
⁴⁸ Ti(n,p) / ²³⁵ U(n,f)	0.000219	0.000000	0.000180	0.000008	1.214	0.054
⁵⁴ Fe(n,p) / ²³⁵ U(n,f)	0.041835	0.000035	0.0447	0.0015	0.936	0.031
⁵⁶ Fe(n,p) / ²³⁵ U(n,f)	0.000612	0.000001	0.00061	0.00002	1.003	0.033
⁵⁹ Co(n,p) / ²³⁵ U(n,f)	0.000776	0.000001	0.00084	0.00004	0.924	0.044
⁵⁸ Ni(n,p) / ²³⁵ U(n,f)	0.055264	0.000044	0.055	0.003	1.005	0.055
²⁷ Al(n,a) / ²³⁵ U(n,f)	0.00045	0.00000	0.00043	0.0000	1.055	0.049
⁵⁴ Fe(n,a) / ²³⁵ U(n,f)	0.00053	0.00000	0.00050	0.0000	1.059	0.042
⁵⁹ Co(n,a) / ²³⁵ U(n,f)	0.000095	0.000000	0.000095	0.00000	1.001	0.042
⁹² Mo(n,a) / ²³⁵ U(n,f)	0.000085	0.000000	0.000055	0.00001	1.548	0.141

UNCLASSIFIED

Closing Observations

There are many strengths and success stories associated with ENDF/B-VII.1.

There are also a number of remaining deficiencies that should guide future efforts as we begin the next upgrade cycle for ENDF/B.



